
# **HEDWEN**

### CUSTOM<sup>™</sup> WOOD windows and patio doors

### ABOUT JELD-WEN DEDICATION FROM DAY ONE

Since 1960, when JELD-WEN began with one millwork plant, we've been dedicated to crafting windows and doors that enhance the beauty and functionality of your home. Today we continue that tradition with products that are durable and well-designed. It's the result of innovation as a driving force in all that we do.

In addition to responsible reforestation practices, we reuse and recycle as much of our raw resources as possible. Innovation is also at the heart of our design and manufacturing process. With JELD-WEN, you can expect products that are more than just beautiful on the outside. The inner workings of our windows and doors are engineered to function for years to come.



### TABLE OF CONTENTS

AURALAST <sup>®</sup> PINE	4
SUPPORTING OUR ENVIRONMENT	6
WINDOW & PATIO DOOR CHOICES Interior & Exterior Options Wood Species Paint & Stain Colors Exterior Cladding Colors Copper Cladding Divided Lites & Grilles Glass Options Screens Window Hardware	8 10 12 14 16 18 20 22 26 28
WINDOWS Casement Awning Double-Hung. Pocket Sliding Fixed, Radius, & Geometric	30 32 38 40 48 50 52
PATIO DOORS SYSTEMS Swinging Sliding Patio Door Hardware	54 58 61 62
SIDELITES & TRANSOMS	64
WARRANTY	68





Real wood that's been fortified to protect against wood rot, water damage and termites



#### SURFACE TO CORE PROTECTION

Auralast<sup>®</sup> pine unique treatment process delivers exclusive Surface to Core protection compared to our competitors dip-treatment which only protects the outer surface



NO ODOR

The water-based solution is free of any unwanted odors



#### READY TO PAINT OR STAIN

AuraLast<sup>®</sup> pine is ready to paint or stain any color of your choosing



#### ECO FRIENDLY

The water-based solution is eco-friendly, releasing 96% fewer volatile organic compounds (VOCs) compared to traditional dip treatments.



#### WARRANTY

Backed by a Limited Lifetime Warranty, AuraLast<sup>®</sup> pine offers improved peace of mind





### SUPPORTING OUR ENVIRONMENT

At JELD-WEN, environmental stewardship is nothing new. With origins rooted in wood product manufacturing, our legacy has been to make windows, doors, and components in a manner consistent with efficient use of what nature provides. In effect, we've always strived to make stiles and sash, not sawdust.

To us, minimizing waste has always made good ecological and business sense. Our mission is to develop high performance, high-value products that satisfy our customers' needs, while also caring for our communities by seeking ways to reduce our impact on the environment.



and door products with natural

AuraLast<sup>®</sup> pine. AuraLast pine releases 96% fewer volatile organic compounds (VOCs) during the manufacturing process than traditional submersion treatment methods used by other manufacturers.

AuraLast is manufactured with a water-based solution that is safer to handle compared to much harsher, solvent-based treatments.

Best of all, our Limited Lifetime Warranty protects against termites, water saturation, and wood rot for as long as the owner owns and occupies their home.

Environmental stewardship is a journey, and our ongoing efforts will remain directed toward continual improvement of our products, processes, and culture.

We do this not because it's popular.

We do it because it's the right thing to do.

### WINDOW AND PATIO DOOR CHOICES

#### THE ONLY LIMITATION IS YOUR IMAGINATION

Our Custom<sup>™</sup> Wood windows and doors come in a variety of designs, including those you create yourself. The following pages contain choices to inspire.




### INTERIOR OPTIONS



#### INTERIOR WOOD OPTIONS

(Custom wood species also available) Full list on page 13

#### INTERIOR STAINS




Actual colors may vary from samples shown due to printing process and/or differing monitor calibrations.


#### SURFACE TEXTURING AND -ANTIQUING AVAILABLE

See page 15 for details



### EXTERIOR OPTIONS





In addition to our standard wood and aluminum clad trim selection, we can create custom trim options for commercial, historical, and retrofit projects.





Bright Copper

Speckled Patina Copper Patina Copper

### WOOD SPECIES

#### INTERIOR WOOD SPECIES

#### EXTERIOR WOOD SPECIES

Primed AuraLast<sup>®</sup> Pine



Our primed windows and doors are light gray in color and are ready to paint.



0

O

A

Oak

Walnut

Cherry

Mahogany is a highly dense, long-lasting hardwood with deep, rich-looking grain and a natural elegance. It accepts stain well.



Pine is harvested from plantation forests. Pine is a softwood with distinct grain patterns and color variations. The wood will darken and yellow with age, adding character and charm.



This hardwood is smooth with a straight, even grain and knots that create beautiful swirl patterns. Color ranges from tan to a pale pinkish brown. This species stains well, enhancing its natural grain.



The texture of this wood is smooth with a straight, even grain. It is slightly softer and lighter than hardwoods.

Reclaimed Douglas Fir



Reclaimed wood is recovered from old barns, houses, fences, and factories. The naturally weathered appearance and texture of reclaimed lumber gives every room a classic look of its own.



Oak is a hardwood known for its pronounced grain pattern, which varies from a tight, vertical grain to a beautifully arched pattern. Oak accepts stain very well.

Walnut's durability makes it ideal for our windows. The color varies from a rich, dark brown to black with purple undertones. Walnut generally has a straight grain with occasional waves or curls.

This is a strong wood species with a smooth texture and a fine, straight, and close grain. Cherry stains easily and smoothly, and it will darken slightly with age.

We also offer many other types of wood species. Check with your sales associate to see what exotic species we can offer to fulfill your project design needs.

BEAUTIFUL, RICH, AND DURABLE. THE LOOK AND FEEL OF NATURAL WOOD.







12 | JELD-WEN.COM





### PAINT & STAIN COLORS

Personalize your wood or aluminum clad windows and patio doors with 27 exterior finishes and 16 interior finishes. Custom colors and PVDF protection are also available.

BRILLIANT WHIT



#### INTERIOR PAINTS



#### INTERIOR STAINS

	14 . C.	2,122				
Clear Lacquer	Warm Toffee	Fruitwood	Walnut	Greystone	Kodiak	Black

### EXTERIOR CLADDING COLORS

Our aluminum clad color finishes will stay truer and brighter because they feature a commercial-grade 70% PVDF resin system that resists fading and chalking. Plus, they're backed with a 30-Year Limited Warranty.\*

MOSS

#### EXTERIOR CLADDING COLORS



\*For warranty details, visit jeld-wen.com, click Support, and select JELD-WEN Warranties.





### COPPER CLADDING







Bright Copper

Speckled Patina Copper

Hand-Rubbed Patina Copper

Enjoy a dynamic look with our copper cladding. Copper is a living finish that changes in appearance over time (color will vary based on interaction with atmospheric elements). The look of these windows will age to a rustic charm that only copper can offer. If you prefer it to look aged without the wait, we offer Speckled Patina and Hand-Rubbed Patina. If you prefer the sheen of our Bright Copper and want it to last, proper cleaning will keep it looking new for years to come.

Copper is available on the window sash component or patio door panel only, so you can select a contrasting or complementary metal clad color for the frame or choose the natural look of a wood frame.



Custom<sup>™</sup> Wood casement windows with copper cladding that has aged to a rich green patina.

1

### AUTHENTIC DIVIDED LITE APPEARANCE FOR INCREASED VISUAL APPEAL.

### DIVIDED LITES & GRILLES



#### SIMULATED DIVIDED LITES (SDL)

Select SDL for an authentic divided lite appearance, with interior wood bars, metal spacers between panes of glass, and exterior metal bars. Bars are available in five widths and two profiles. Exterior metal bars come in 27 clad colors or your custom color; or choose primed metal bars, which may be painted any color.

#### HIGH PROFILE SIMULATED DIVIDED LITES (SDL)

For historical projects, upgrade to our high profile traditional SDL for increased architectural aesthetics and added depth. The same color and profile options available for the traditional SDL apply.





#### GRILLES BETWEEN THE GLASS (GBG)

Designed for lower maintenance, GBG feature spacer bars between panes of glass. We offer 5/8" flat grilles or 23/32" or 1" contour grilles; contour grilles are available with two-tone coloring (Brilliant White inside / Desert Sand outside or vice versa).

#### CONTEMPORARY SQUARE SIMULATED DIVIDED LITES

For the most contemporary appearance, choose this low-profile option for the interior of your windows. Available in all standard SDL sizes and color choices, contemporary square SDLs are permanently adhered to the glass.





#### SIMULATED DIVIDED LITE PROFILES

### **GLASS OPTIONS**

Add a distinctive touch to our  $\mathsf{Custom}^{{}^{\mathrm{\scriptscriptstyle M}}}$  Wood windows and patio doors with textured, tinted, or decorative glass. The best choice for you will balance your preferences for light flow and privacy.

#### TEXTURED GLASS





Rain



Narrow Reed





Seedy Reamy



Matte Frost

#### TINTED GLASS














Bronze Reflective



Gray Tinted

Bronze Tinted

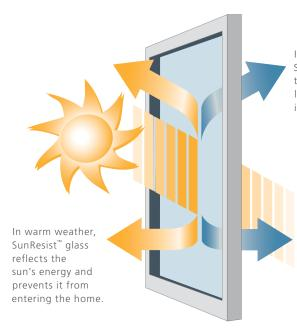
Green Tinted



### PERFORMANCE GLASS

#### SUNRESIST<sup>™</sup> LOW-E INSULATING GLASS

Our standard high-performance SunResist<sup>™</sup> Low-E insulating glass enhances energy conservation by helping homes stay cooler in the summer and warmer in the winter. SunResist<sup>™</sup> glass provides greater protection against solar heat gain, reduces condensation, and helps limit fading of interior furnishings. Additional Low-E glass options are available for improved thermal performance.



In cold weather, SunResist<sup>™</sup> glass reduces the amount of heat lost by reflecting it back inside.

#### PROTECTIVE FILM

Standard for all Custom<sup>™</sup> Wood styles, this film is factory-applied to both sides of the glass. It protects against debris and scratches during shipping and handling or at a construction site. Easy to remove, it saves clean-up time after installation.

#### DIRT-RESISTANT GLASS

This innovative option harnesses the sun's UV rays to loosen dirt from the glass, so that rainwater can easily rinse away any grime. No manual activation is required.

#### TEMPERED GLASS

Treated with heat in order to withstand greater force or pressure on its surface, tempered glass will not break into sharp pieces. It is used most frequently on patio doors or windows installed near floor level.



#### ENERGY STAR®

Many JELD-WEN<sup>®</sup> windows and doors are ENERGY STAR<sup>®</sup> certified, which means they exceed the minimum energy efficiency criteria for the climate region in which you live. JELD-WEN has been a proud ENERGY STAR<sup>®</sup> partner since 1998. Please see your local dealer for options in your area.

### IMPACT RESISTANT GLASS

Glass

Interlayer



Optional ImpactGard<sup>®</sup> glass, which features a protective inner layer laminated between two sheets of glass, helps minimize structural damage by preventing windborne debris from breaching the building envelope (through broken doors and windows). In the event of breakage, most of the broken glass adheres to the protective inner layer or falls to the outside of the home. ImpactGard glass also helps resist forced-entry attempts involving breaking the window glass and decreases sound transmission from outside the home.

#### SAFE IMPACT-RESISTANCE

During a severe storm, a broken window can affect a home's structural integrity. Windows and patio doors with ImpactGard<sup>®</sup> glass are designed to help resist impacts. Even if the glass cracks, the fragments will adhere to the interlayer, so the shards remain within the frame.

ImpactGard windows and patio doors meet the nation's toughest building codes. These codes specify that windows must withstand a nine-pound 2x4 traveling at 50 feet per second (34 miles per hour).



Standard Glass

ImpactGard<sup>®</sup> Glass



#### SECURE FORCED-ENTRY RESISTANCE

Windows and patio doors with ImpactGard<sup>®</sup> glass help resist forced entry. Because the interlayer separating the panes helps resist a potential intruder's glass cutter, break-ins are less likely.

#### DECREASED SOUND TRANSMISSION

#### Unwanted outdoor noise is noticeably dampened with ImpactGard<sup>®</sup> glass.

To compare, a single pane of glass generally has an STC rating around 27, a typical insulating glass unit has an improved STC rating of 31, and a laminated insulating glass unit can achieve an STC rating up to 35. The higher the STC rating, the better the sound dampening effects.



## **SCREENS**

#### PHANTOM SCREENS® TECHNOLOGY

Available to match interior wood species

Our windows are available with Phantom Screens® Technology. This feature includes convenient, retractable insect screens that fully reveal beautiful exterior views. They're made to be durable, secure, and easy to use, and they'll integrate seamlessly with the rest of the window. Screens for double-hung windows also have a removable track that allows sash to tilt in for easy cleaning.

- 1. Integrated design creates a seamless look
- 2. Fully retractable for a clear view
- 3. Removable tracks allow sash to tilt in for easy cleaning on double-hung windows

Note: Insect screens are intended to allow air and light in, while keeping insects out. They are not intended to stop children from falling through an open door or window. For safety screens and other security devices, contact your local building supply retailer.



Pine

#### WOOD FRAME SCREENS

For greater beauty and design consistency, select optional wood insect screen frames for casement and awning windows. They're available in our interior wood species. The mesh consists of durable charcoal fiberglass screen cloth that resists dents.



#### ULTRAVUE<sup>®</sup> SCREENS

#### Note: The below images are for illustration purposes only.



View through regular fiberglass insect screen


View through UltraVue® insect screen

These screens are designed to keep more insects outside, while letting more natural light inside. They feature fine, black fiberglass mesh with a light gloss finish. UltraVue<sup>®</sup> insect screens are now standard for awning, casement, double-hung, and sliding windows.

#### ALUMINUM FRAME SCREENS


Combine your window with one of the five standard aluminum screen colors or select optional color match to get your aluminum screen in the same color as any of our 27 cladding colors. Custom color matching is also available. Also available in Silver and Black.





### WINDOW HARDWARE

CASEMENT AND AWNING	DOUBLE-HUNG AND HORIZONTAL SLIDING
Traditional Handle	Sash Lock
and the	
Contemporary Handle	Deluxe Sash Lock With Concealed Tilt Latch
Push-Out Handle	*Only on Double-Hung
Round Handle	



### WINDOW OPENING CONTROL DEVICES (WOCD)


#### AVAILABLE ON DOUBLE-HUNG AND CASEMENT WINDOWS

Because windows can be necessary for emergency escape and rescue, building codes in your area may require certain windows to open fully. Factory-installed window opening control devices are designed to meet the current ASTM F2090 standard intended to help prevent accidental falls from windows by children five years of age and younger. A WOCD automatically limits the sash opening to less than four inches, unless it is deliberately disengaged, allowing the sash to open fully.

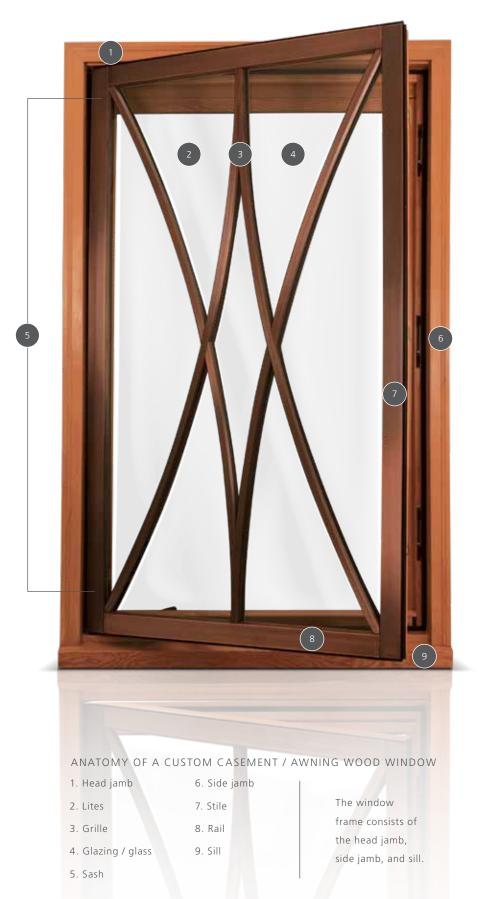


Window Open

Window Closed



### ANATOMY OF A WINDOW



Casement in Bright Copper clad with custom Argyle SDL



### CASEMENT WINDOWS

These stylish windows lend a sense of elegance to any home, and they deliver the most unobstructed viewing areas, structural integrity, and ventilation of any operating window. Each one is hinged so the sash opens in a swinging motion.

For a window with heightened grandeur and presence, select our Epic<sup>®</sup> or Epic<sup>®</sup> Plus casement windows. We also offer push-out casement windows that operate simply with friction hinges and have a particularly clean look. Learn more about these windows on pages 44 and 45.



### EPIC<sup>®</sup> CASEMENTS

What differentiates this casement from our standard Custom<sup>™</sup> Wood window is that its top rail, bottom rail, and stiles are all 2-3/32<sup>"</sup> wide – making it architecturally sound in its design.



### EPIC<sup>®</sup> PLUS CASEMENTS

As our largest casement window, the Epic<sup>®</sup> Plus pushes the boundaries with enormous expanses of glass made possible with thicker stiles and rails, larger hardware, and extruded sash – all designed for strength while making a big style statement. This window can be configured to fit openings 5' wide by 5' tall or 4' wide by 9' tall, respectively.



### RADIUS TOP CASEMENTS



Stylishly recessed, this hardware allows for hassle-free movement of window treatments

One lever operates two locking

mechanisms for ease of operation and increased security

#### AVAILABLE HARDWARE FINISHES FOR ALL CASEMENT WINDOWS



\*Oil-Rubbed Bronze will change in appearance over time

†Available with optional PVD finish for increased resistance to wear and discoloration

### PUSH-OUT CASEMENTS





1 - HIDDEN MAGNETIC CLOSURES For a clean,

unobstructed look

#### 2 - SWINGING SCREEN

Historically-detailed swinging screen matches wood and hardware finishes

#### 3 - STAY BAR

Stay bar holds sash open in windy conditions and is reminiscent of Old World architectural detail



#### 4 - PUSH-OUT HANDLE

Simple and secure, this handle is reminiscent of Old World charm but with the added benefits of modern security

JELD-WEN<sup>®</sup> CUSTOM<sup>™</sup> WOOD | 37



### AWNING WINDOWS

These versatile windows are compatible with a variety of architectural styles. They're hinged at the top and open out from the bottom in an upward swing.



DUAL LOCK LEVERS

For easy, smooth operation and increased security

TRADITIONAL, CONTEMPORARY, OR PUSH OUT HANDLE AVAILABLE

Our stylish nesting folding handle allows for hassle-free movement of window treatments while our simple and secure push-out handle is reminiscent of Old World charm but with the added benefits of modern security.

#### AVAILABLE HARDWARE FINISHES



\*Oil-Rubbed Bronze will change in appearance over time

 $\ensuremath{\mathsf{TAvailable}}$  with optional PVD finish for increased resistance to wear and discoloration

Actual colors may vary from samples shown due to printing process and/or differing monitor calibrations.



### ANATOMY OF A WINDOW



#### ANATOMY OF A CUSTOM DOUBLE-HUNG WOOD WINDOW

5. Side Jamb

7. Rail

1. Head jamb	1.	Head	jamb
--------------	----	------	------

2. Grille

6. Stile

- 3. Glazing / glass
- 4. Sash
  - 8. Sill


The window frame consists of the head jamb, side jamb, and sill.

Double-Hung in Mesa Red clad with SDL



### DOUBLE-HUNG WINDOWS

No other windows convey the sense of traditional American design like our double-hung windows. They feature an upper and lower sash that slide vertically past each other in a single frame. The sash also tilt in for convenient cleaning. In addition, we offer double-hung sash replacement windows, which allow for easy installation. We also offer large-scale Epic<sup>®</sup> series double-hung windows (shown below; see page 55 for more information).






## EPIC® DOUBLE-HUNG WINDOWS

When you select Epic<sup>®</sup> double-hung windows, you are choosing something more than ordinary. You choose an attitude towards substance, performance, and bold visual statements. Whether you're considering windows for historic renovation, commercial projects, mixed-use developments, or residential use, you'll be pleased to find a flexible and feature-rich product to suit your requirements and architectural style. These windows can be incorporated into new or existing rough openings up to 5'6" wide and 8'6" tall or up to 4'6" wide and 10'6" tall, respectively.



## DOUBLE-HUNG FEATURES & OPTIONS



#### CONCEALED JAMB LINER

- Replicates historic architecture
- No exposed track
- Cover will match interior species and finish



### DELUXE SASH LOCK WITH CONCEALED TILT

- Tilt sash allows for easy cleaning from the inside of your home
- A single mechanism controls both the locking and tilting of the sash
- Tilt latches are concealed within the sash for a clean, streamlined appearance



DOUBLE-HUNG

Uses moving sash on top and bottom to increase usability and air circulation

#### AVAILABLE HARDWARE FINISHES



\*Oil-Rubbed Bronze will change in appearance over time

+Available with optional PVD finish for increased resistance to wear and discoloration

Actual colors may vary from samples shown due to printing process and/or differing monitor calibrations.

## SASH REPLACEMENT SYSTEM



Includes all of the necessary parts and hardware for replacing existing windows while keeping trim and frame intact



### POCKET WINDOWS

Replacing drafty, old windows with new JELD-WEN<sup>®</sup> double-hung, casement, or awning pocket replacement windows is an easy way to make a big impact in your home. These windows will give any renovation project years of reliability and beauty.





### SLIDING WINDOWS

Streamlined sliding windows allow for ventilation without taking up additional space when open. Each one has a stationary sash and a sash that glides to the right or left.



#### AVAILABLE HARDWARE FINISHES



\*Oil-Rubbed Bronze will change in appearance over time

†Available with optional PVD finish for increased resistance to wear and discoloration

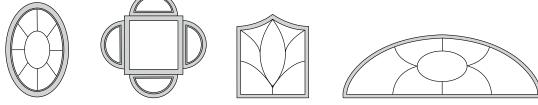
Actual colors may vary from samples shown due to printing process and/or differing monitor calibrations.



## FIXED, RADIUS, & GEOMETRIC WINDOWS

Our fixed, radius, and geometric windows are a distinctive choice that can emphasize a home's architecture or a stunning vista. They're available as fixed (direct set or in-sash) units or operating units in a wide range of standard shapes and sizes. In addition to our standard offerings, you may select a custom design for a unique look.







## ANATOMY OF A DOOR




#### ANATOMY OF A CUSTOM PATIO DOOR

- 1. Head jamb
- 2. Top rail
- 3. Lites
- 4. Grille
- 5. Handle set
- 6. Keyway
- 7. Glazing/glass
- 8. Stile
- 9. Bottom rail
- 10. Transom
- 11. Sidelite
- 12. Panel
- 13. Side jamb
- 14. Sill

The patio door frame consists of the head jamb, side jamb, and sill.

Open your home to the joy of nature and protect it from the harshest weather. Our enduring patio doors make it possible.


Swinging patio door, transom, and sidelites in Bright Copper clad with Black clad frame.



# STYLE AND INDIVIDUALITY.



## PATIO DOOR SYSTEMS



sizes, exterior colors, copper finishes, and decorative options to suit your imagination and add a customized look to your home.

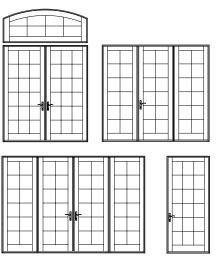


### SWINGING PATIO DOORS

Add charm to any home with French or center-swinging patio doors. These patio doors swing either out or in on side hinges. Both are built with the same design profile as our window line, which ensures architectural correctness.

In addition, we offer Epic<sup>®</sup> series patio doors for new projects or historic renovations. They feature 6-5/8" stiles and a 10-1/4" bottom rail to incorporate commercial hardware needs.






MULTIPLE CONFIGURATIONS AVAILABLE

4" X 4" Adjustable hinges

With stainless steel pin



#### STANDARD BRONZE EXTRUDED ALUMINUM SILL

With thermal break; door panels are fitted with a dualdurometer vinyl sweep for increased energy efficiency



Outswing sill shown



### SLIDING PATIO DOORS

Our sliding patio doors join contemporary styling with the traditional warmth of wood. They open by gliding along horizontal tracks at the head and sill. Typically, they feature two panels, but they're also available in three- and four-panel designs.



# PATIO DOOR HARDWARE

A wide range of hardware designs and finishes ensures that your Custom<sup>™</sup> Wood patio doors will beautifully align with any architectural style. 11/11/11

WHITBY<sup>™</sup> СОNTEMP





Finishes will perform at or above PVD-tested finishes. \*Plated finish. \*\*Finish will not change over time.

Actual colors may vary from samples shown due to printing process and/or differing monitor calibrations.

	15
White	Polished Chrome*
Polished Brass*	Satin Brass*
Antique Brass*	Satin Nickel*
1	All
Oil-Rubbed Bronze**	Chestnut Bronze
Matte Black	Black Chrome*



## SIDELITES & TRANSOMS

Sidelites and transoms can increase the sense of elegance or drama in any home.

A sidelite is simply a window installed on one or both sides of a patio door. A transom is a fixed window (direct set or in-sash) set above another window or a door.





## CUSTOM COLLECTIONS CRAFTED TO ACCENTUATE YOUR INDIVIDUALITY.

For the complete line of JELD-WEN<sup>®</sup> custom window and patio door catalogs, visit jeld-wen.com or see your local dealer.







JELD-WEN<sup>®</sup> CUSTOM<sup>™</sup> WOOD | 67

#### JELD-WEN<sup>®</sup> WINDOW & PATIO DOOR LIMITED WARRANTY OUR WARRANTY TO YOU...

JELD-WEN<sup>®</sup> Products<sup>1</sup> are designed to create lasting value for your home. This warranty is effective for all JELD-WEN window and patio door Products (except United Collection products) manufactured on or after **June 1, 2019** for use in the United States and Canada. Any previous warranties will continue to apply to products manufactured by JELD-WEN prior to this date. For additional information, including care and maintenance instructions, installation instructions, and previous warranties, refer to **www.jeld-wen.com** or **www.jeld-wen.ca**.

#### What This Warranty COVERS

Except as set forth in the Special Coverages section below, we warrant that if your JELD-WEN Product exhibits a defect in material or workmanship within the time periods from the date of manufacture as specified below, we will, at our option, repair, replace or refund the purchase price of the Product or component part. Skilled labor<sup>2</sup> (where deemed necessary by us) to repair or replace any component is provided as specified below.

	Wood & Metal Clad Wood	Composite	Vinyl and Metal Clad Vinyl	Aluminum
Basic Product Coverage Owner-Occupied Single-Family Residence	20 years	10 years; glass is covered for 20 years	as long as you own and occupy your residence	10 years
Basic Product Coverage Commercial (Other than Owner-Occupied Single- Family Residence)	20 years	10 years	10 years	2 years
Skilled Labor <sup>2</sup> Coverage	2 years	2 years	2 years	1 year
Transferability - the maximum length of any coverage when you sell your residence or it becomes occupied by other than the original owner	10 years	10 years	10 years	Non-transferable

#### Special Coverages (Applies to both Owner-Occupied and Commercial)

The following Special Coverages apply to special product features and options; not all options are available on all products or in all regions.

Glass Options	Coverage	Notes	
Triple-Glazed Glass Units	20 years	Includes the glass panes and the insulating seal.	
ImpactGard® Glass Units	10 years		
Special Glazings	5 years	Includes laminated glass units other than ImpactGard, and glass options not listed in our product literature, e.g., leaded or decorative glass.	
Blinds/Shades Between the Glass	10 years	Includes the seal, external control mechanism, and operation of the shade/blind.	
Stress Cracks	1 year	Applies to sealed glass units installed in windows and patio doors. Laminated glass and special glazings are excluded. Coverage includes replacement glass and skilled labor <sup>2</sup> necessary to replace the glass. Stress cracks occur when the glass develops a crack without sign of impact.	
Accidental Glass Breakage	Same as the Basic Product Coverage above (Owner- Occupied or Commercial)	Applies to Products ordered with tdouble strength or thicker glass. Not covered: damage attributable to acts of nature (e.g. fire, hurricane, etc.), civil disorder, building settling, structural failures of walls or foundations or improper installation, construction job-site mishaps, storage, or handling. Special glazings and ImpactGard glass are not covered by this glass breakage warranty.	
Finish Options	Coverage	Notes	
Clad Finish on Metal Clad Exteriors	AAMA 2605: 30 years	Coverage is for peeling, checking, cracking, or exhibiting excessive chalk, fade or color change <sup>3</sup> .	
	AAMA 2603/2604: 10 years	Clad products installed within one mile of a salt-water source (for example, ocean or salt lake) or other corrosive environment require additional and specimaintenance requirements. Refer to our full care and maintenance instructions	
	Anodized: 5 years		
Factory Interior Finish on Wood Products	1 year	Coverage is for peeling, checking, or cracking. Should the factory interior finish be proven defective within this time period, we will at our option, replace or refinish the component or product, or offer a refinish credit up to \$50 per opening for windows or \$100 per opening for patio doors. This coverage applies to factory-applied finish coat options only; standard factory-applied primer is not a finish coat.	
Colored and Laminated Surfaces on Vinyl and Composite Products	10 years	Coverage is for peeling, blistering, or flaking, and excessive color change <sup>3</sup> . This coverage does not extend to discoloration, polish, surface damage, or alteration caused by the use of natural or chemical solvents or an environmental factor causing such damage.	

Other Special Coverages	Coverage	Notes
AuraLast <sup>®</sup> Protection for Wood Products	Owner-Occupied Single-Family Residence: as long as you own and occupy your residence	Coverage is for wood decay and/or termite damage in pine wood components. Warranty coverage outside Canada, the contiguous 48 states and Alaska is contingent upon approval from the JELD-WEN Customer Care Department. Please contact us.
	Commercial: 20 years	
Custom Fiberglass Door Slabs	As long as you own and occupy your residence	
Factory Prefinish on Custom Fiberglass Doors	10 years	Should the factory prefinish be proven defective, we will at our option refinish the door or pay up to \$350.00 per opening to the current owner.
Electric Operators	1 year	Coverage includes replacement parts and skilled labor necessary to replace the operator for one year.
Retractable Roll Screens	5 years	

#### How To Get Assistance

If you have a problem with your JELD-WEN Product, contact the dealer/distributor or contractor from whom you purchased your product or contact us directly:

	In the United States:	In Eastern Canada:	In Western Canada:	In Ontario Canada
Mail:	JELD-WEN Customer Care Attn: Warranty Claims P.O. Box 1329 Klamath Falls, OR 97601	JELD-WEN Service Dept 90, rue Industrielle Saint-Apollinaire, Quebec Canada GOS 2EO	JELD-WEN Service Dept 550 Munroe Avenue Winnipeg, Manitoba Canada R2K 4H3	JELD-WEN Service Dept 90 Stone Ridge Road Vaughan, Ontario Canada L4H 3G9
Phone:	888-JWHelpU 888-594-3578	800-463-1930	888-945-5627 204-668-8230	800-440-2714 905-265-5700
Fax:	800-436-5954	888-998-1599	204-663-1072	905-265-5704
E-mail:	jeldwenwarranty@jeld-wen.com		wpgservice@jeld-wen.com	
Web:	www.jeld-wen.com/contact-us	www.jeld-wen.ca/contact-us		

We can respond quickly and efficiently if you provide the following: a) product identification (from the original order/invoice, spacer code, permanent label, or the window identification number found on corner of glass), b) how to contact you, c) the address where the product can be inspected, and d) a description of the apparent problem and the product (photographs are helpful).

#### What We Will Do

Upon receiving your notification, we will send out an acknowledgement within three business days to the contact, which you have provided. We will investigate your claim and will begin to take appropriate action within 30 days after receipt of notification. If your warranty claim is denied, we may charge an inspection fee for an onsite inspection that is required or requested by you.

If your claim is approved, and we choose to repair or replace the product or a component of the product, the replacement product/ component will be provided in the same specification as the original product or its nearest equivalent current product. Replacement components/products are warranted for the balance of the original product warranty or 90 days, whichever is longer.

If the claimed nonconformity is warp of a door slab, we may defer repairing or replacing the door slab for a period up to twelve (12) months from the date of claim. It is not uncommon for a temporary warp condition to occur as the door slab adjusts to local humidity and temperature conditions. This deferral will not be counted against the warranty period.

#### What This Warranty Does NOT Cover

JELD-WEN is not liable for damage, product failure or poor product performance due to:

- Normal wear and tear, including normal wear and tear of weatherstrip; natural weathering of surfaces. Variance in color or texture of natural wood parts, and natural tarnishing of copper cladding are not considered defects.
- Normal wear and tear to hardware and naturally occurring changes to hardware finishes (e.g., corrosion or tarnishing).
- Exposure to chemicals (e.g. brick wash) or a harsh environment (e.g. salt spray or airborne pollutants) unless otherwise stated above.
- Misuse, abuse or failure to properly finish and provide maintenance.
- Alteration or modification to the Product (e.g. customer applied tints or films, paint finishes, security systems).
- Any cause beyond the reasonable control of JELD-WEN (e.g. fire, flood, earthquake, other acts of nature, and acts of third parties outside of our control).
- Failure to provide an adequate overhang for fiberglass doors; damage caused by extreme temperature buildup where storm doors are present. For general guidelines, see our "Appropriate Protection for Exterior Doors" in our product literature or at www.jeldwen.com/resources; for specific information pertaining to your structure, consult your contractor or other building professional.

Continued on next page

- Improper installation not in conformance with JELD-WEN installation instructions (note: see www.jeld-wen.com for current installation instructions); operational problems and problems related to water and/or air infiltration/leaking as a result of improper installation or flaws in building design or construction.
- Installation into a condition that exceeds product design standards and/or certified performance specifications and/or is not in compliance with building codes.
- Extreme artificial temperature buildup or exposure (e.g., where storm doors/windows are present).
- Hardware or inserts that are not provided by us, such as locksets, door handles, strikes, etc.
- Condensation or damage as a result of condensation (Note: unless due to insulating glass failure, most condensation problems are related to excessive humidity levels in a structure. Contact a heating/air conditioning specialist for help).
- Wood decay in wood components other than of pine species and any components (including pine) that come in direct contact with soil. Note: superficial mold/mildew does not indicate wood decay.

JELD-WEN is also not liable for:

- Glass breakage (except as covered above).
- Screen damage due to normal wear and tear, misuse, abuse, or insect or animal activity.
- Slight expansion or contraction due to varying environmental conditions; slab movement (shrinkage or swelling) of 1/4" or less due to temperature and humidity, consult the Homeowner's Manual on how to work with this natural movement.
- Slight imperfections or wavy distortions in the glass that don't impair structural integrity. Note: wavy distortions in the glass (e.g. related to laminate interlayer or heat strengthening of glass) are not considered a defect. Slight color variations in glass are not considered a defect.
- Hairline cracks in factory-applied finishes; surface cracks that do not compromise the underlying material are not a defect.
- Damage or distortion to other property, including but not limited to, vinyl siding, building components or landscaping caused in whole or in part by reflection of light or heat from JELD-WEN windows or doors.
- Product or component performance decline due to aging, inert gas dissipation, natural processes or failure to provide proper maintenance. Note: Other than inert gas loss due to seal failure, the migration of an inert gas, such as argon, is a natural process that occurs over time and is not a defect.
- Repairs on product not accessible by road; travel costs related to repairs on product located more than 125 miles/200 kilometers from an authorized dealer; providing, assembling, or dismantling scaffolding, lifts, or other specialized equipment.
- Labor and materials for repainting or refinishing activities or the removal or disposal of defective product(s); labor exceeding the time periods specified above.
- Incidental or consequential damage. Some states/provinces do not allow the exclusion or limitation of incidental or consequential damages, so this may not apply to you.

#### Important Legal Information -- Please read this carefully. It affects your rights.

This Limited Warranty document sets forth our maximum liability for our products. We shall not be liable for special, indirect, consequential, or incidental damages. Your sole and exclusive remedy with respect to any and all losses or damages resulting from any cause whatsoever shall be as specified above. We make no other warranty or guarantee, either express or implied, including implied warranties of merchantability and fitness for a particular purpose to the original purchaser or to any subsequent user of the Product, except as expressly contained herein. In the event state or provincial law precludes exclusion or limitation of implied warranties, the duration of any such warranty stated herein. This Limited Warranty document gives you specific legal rights, and you may have other rights that vary from state/province to state/province.

Any dispute, controversy or claim arising out of or relating to this warranty, any alleged breach thereof, or the use or sale of the products to which this warranty applies shall be resolved by mandatory and binding arbitration administered by the American Arbitration Association in accordance with its commercial arbitration rules. Any ensuing arbitration will be venued in Charlotte, North Carolina. Original purchaser agrees that they may assert claims against JELD-WEN in their individual capacity only, and not as a plaintiff or class member in any purported class action proceeding. This warranty shall be interpreted in accordance with the laws of North Carolina (excluding North Carolina's conflict of laws principles). If any provision of this warranty is deemed illegal or unenforceable in a judicial proceeding, that provision shall be severed and excluded, and the remainder of this warranty shall continue in force. Rejection of these dispute resolution provisions must be sent to JELD-WEN at the address provided herein within thirty (30) days of original purchaser's receipt of the Products to which this warranty applies.

No distributor, dealer or representative of JELD-WEN has the authority to change, modify or expand this warranty. The original purchaser of this Product acknowledges that they have read this warranty, understand it and are bound by its terms and agrees to provide this warranty to the original owner of the structure into which the Product is installed.

<sup>1</sup> "JELD-WEN Products" shall refer to window and patio door products (except United Collection products) manufactured in the United States and/or Canada and marketed under the JELD-WEN brand name for use in the United States and/or Canada. See our separate United Collection warranty, or our Export Warranty for applicable coverage on products used outside the United States and Canada.

<sup>2</sup> "Skilled labor" refers to tasks where specialized technical knowledge, experience, methods or tools are required to properly identify, diagnose and/or correct product-related issues.

<sup>3</sup> "Chalking" of the exterior finish is not a defect unless it exceeds a numerical rating of eight (8) when measured in accordance with the standard procedures specified in ASTM D4214. Fading or changing in color of the exterior finish is not a defect unless it exceeds five (5) E units, calculated in accordance with ASTM D2244, paragraph 6.2. Color change shall be measured on an exposed area of finish that has been cleaned of surface soils and chalk, and the corresponding values measured on the original or unexposed area of finish. Fading or color changes may not be uniform if the surfaces are not equally exposed to the sun and elements. If the above ASTM standards change, the standard in effect at the time of purchase applies. As an option to replacement, we may choose to refinish the product.

© 2019 JELD-WEN, inc. | JELD-WEN, AuraLast, and ImpactGard are registered trademarks of JELD-WEN, inc.



